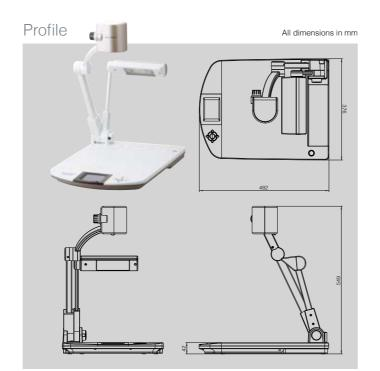
P30HD Specifications

Model		P30HD		
Camera	Image pick-up	1/2.8" CMOS		
	Total pixels	2144(H) x 1588(V)		
	Effective pixels	1920(H) x 1536(V)		
	Frame rate	30fps		
	Resolution	Analog RGB :800(H) x 800(V)TV lines or more		
Optics	Zoom	Powered, 16x Optical		
	Lens	f=4.9mm-78.4mm(16x zoom) F2.7		
	Shooting area	1080p : Max.400×223mm Min.27×15mm		
		720p : Max.400×223mm Min.27×15mm		
		SXGA: Max.400×320mm Min.27×22mm		
		WXGA: Max.400×248mm Min.27×17mm		
		XGA : Max.400×299mm Min.27×20mm		
	Focus	Auto/Manual/Zoom Sync		
Function	White balance	Auto/One-Push/Manual		
	Image mode	Text1/Text2/Text3/Graphics1/Graphics2		
	Edge Effect	Provided (only for Graphics1 mode)		
	Still Image storage	Provided		
	Movie storage	Provided		
	Digital zoom	8x		
	Gamma setting	Provided (only for Graphics1 mode)		
	Graphical OSD(On Screen Display)	Provided		
	Image save	SD memory card/SDHC memory card/USB memory		
	State presetting	Up to 3 user settings		
	Brightness control	Auto/Manual		
	Support Function .	"Highlight, Mask, Scroll(in digital zoom), Mosaic		
		Split screen,PinP(Picture-in-Pcture)		
		Colour filter, Pause, Image rotation(0°/180°)		
1-46	land a selection	Positive/negative conversion, Color/B&W selection		
Interface	Input selection	Main/External		
	Output terminal	RGB output mini D-sub 15P connector, femalex1		
		HDMI output terminal x1		
	lanut tarminal	Line Out terminal φ3.5mm stereo minijack		
	Input terminal	RGB input mini D-sub 15P connector, female x1 Mic In/Line Out terminal (shared), 3.5mm-diameter stereo mini jack x1		
	Ext. control terminal	USB device (2.0 compliant) Mini-B receptacle x1 RS-232C D-sub 9P connector male x1		
	Analog RGB output	1080p: 1920x1080@60Hz,		
	'	720p : 1280x720@60Hz		
		SXGA:1280x1024@60Hz,		
		WXGA:1280x800@60Hz		
		XGA:1024x768@60Hz		
	HDMI output	Image output: 1080p/720p		
		Audio output : PCM44.1kHz sampling frequency		
	Memory Interface	SD memory card slot x1, USB host(2.0 compliant) Type A receptacle		
Lighting	Illumination light	White LED		
Others	Accessories	AC adapter, AC cord, RGB cable, USB cable(for connecting to PC)		
		Remote control, Strap(for remote control)		
		AAA batteries(for remote control), Slide shooting adapter,		
		Image Mate CD-ROM, Image Mate installation manual		
		Instruction manual(CD-ROM), Warranty, Important safe guards		
	Power source	12V DC(AC adapter AC100-240V)		
	Power consumption	23.5W		
	Dimensions (W×D×H)	376x482x549mm setup		
		376x482x181mm folded		
	Weight	376x482x181mm folded Approx. 4.7kg (main unit only)		

H: horizontal, V: vertical

ELMO's Helping to Provide a Greener Future for Our Children

This ELMO product complies with RoHS Directive 2002/95/EC (Restriction Of the use of certain Hazardous Substances in electronic equipment). This compliance helps to ensure a healthier and greener environment for all our children.



Rear Panel



Supplied accessory



Slide Shooting Adapter



camera is in 13 different languages. The ELMO global website introduces you to the useful and effective ways of using the document camera and how the ELMO document camera is used and supported by teachers worldwide. http://www.elmoglobal.com



ELMO CO., LTD. is one of the sponsors for Japan Committee Vaccines for the World's Children (JCV).

objectives of the Children's Vaccine Initiative (CVI) founded in 1990 by UNICEF, WHO, UNDP, the Rockefeller Foundation, and the World Bank. ISO 9001 ISO 14001

ELMO CO., LTD.

6-14, Meizen-cho, Mizuho-ku Nagoya, 467-8567, Japan E-mail: overseassales@elmo.co.jp

ELMO Europe SAS Headquarters

Maison de la Défense 12 place de la Défense 92974 Paris la Défense Cedex FRANCE

Tel. 33 (0)1 73 02 67 06 Fax. 33 (0)1 73 02 67 10

German Branch Hansaallee 201, Haus 1 40549 Düsseldorf

Tel. 49 (0)211 5447 5640 E Fax. 49 (0)211 5447 5660 V E-mail: info@elmo-germany.de Web: http://www.elmo-germany.de

ELMO USA Corp.

Headquarters 1478 Old Country Road

 1478 Old Country Road
 5

 Plainview, NY 11803, U.S.A.
 S

 Tel. (516) 501-1400
 W

 Fax. (516) 501-0429
 T

 E-mail : elmo@elmousa.com
 F

 Web : http://www.elmousa.com

West Coast Branch

5555 Garden Grove Blvs Suite 375 Westminster, CA 92683, U.S.A. Tel. (714) 828-8457 Fax. (714) 828-8429


ELMO (Beijing) Co., Ltd.

Distributed by

Room 603 Kerry logistics building, No.21 Xiaoyun Rord, Chaoyang District, Beijing 100022, P.R.CHINA Tel. +86-10-5716-3481 Fax. +86-10-6462-6605 Web: http://www.elmochina.com.cn/







Anytime You Need

University


Project references in a lecture or a seminar

Make productive and effective lectures by projecting and vividly displaying teaching materials, such as documents, valued art objects, or archaeological information.



Inspection

Conduct testing and quality control for manufacturing lines



Display and enlarge small parts or detailed wiring to a much more magnified view allowing testing and quality control to be conducted accurately.

Court

Display sketches or articles of evidence



Detailed sketches and even the smallest articles of evidence can be projected through the P30HD, making easy-to -understand trials achievable.



Powerful Presentation

Teleconference

Display documents in TV conferences between different networked locations



Both a view of the other conference party and the document being displayed can be seen at the same time. Quick and effective decisions can be made through such easy-to-understand TV conferences.

Promotion

Use for promotional presenations or operating explanations of a new product

Complex explanations, such as product operating instructions, can be demonstrated live, using the actual object, making presentations more effective and persuasive.



Meeting

Convenient for various meeting purposes




Easily conduct presentations by projecting documents, product samples, or any object at all. And with the Elmo wireless tablet (CRA-1, sold separately), annotating important points on live images becomes possible, allowing the presenter to share information quickly and efficiently.




P30HD Function

Clear Vision

Projecting to a large high-quality digital TV or a plasma display over 100" can demonstrate the true value of the P30HD. You will instantly recognize the P30HD' s unprecedented clarity





3.4-Megapixel CMOS Image Sensor

The P30HD's megapixel image sensor captures everything from fine text to three-dimensional objects in 1080p full HD.

Powerful 128×Zoom

When the P30HD's high-magnification 16X optical zoom is combined with its 8X digital zoom, images can be enlarged up to 128 times for the clear, distortion-free display of even the tiniest details. This feature helps the audience improve their understanding of the points made in a lecture or a presentation.



3D Noise Reduction

New developed 3D noise reduction helps to remove picture distortion completely. Crystal clear images can now be shown on a big screen without any flickering in the image.

Full-HD & HDMI Output

The P30HD's versatile output connections bring greater freedom and flexibility to presentations. With its full-HD output and HDMI port, for example, the P30HD can be connected to a digital TV via a single cable for the ultra-easy display of full-HD images.



The P30HD captures and reproduces moving images at 30 fps (frames per second) for the display of truly smooth, natural-looking motion.





Quick Operations

Zoom Dial & AF Button

With zoom and auto focus conveniently concentrated on the camera head, you can zoom in, zoom out, and adjust the focus as needed without disrupting the flow of your presentation.



Adjustable Free-Angle Camera Arm

Broaden the view and heighten your impact. The flexible camera arm lets you capture your subjects from any angle and focus attention precisely where you want it. Simply lower the arm and rotate the camera head to project an intriguing bottom-to-top look at a three-dimensional object.



Built-in 3.5-inch LCD monitor

Thanks to the built-in 3.5-inch LCD monitor, you see before you on the control panel exactly what viewers see behind you on the screen. This way, you can adjust your materials as needed and

continue your presentation without ever turning around or missing a beat.



Wireless remote control

The uniquely designed infra-red receiver can pick up a signal from up to a distance of 7m, enabling you to control the P30HD from almost anywhere.





RS-232C

By connecting the RS-232C to a computer, you are able to use the computer to control power (on/off) and other functions.

Supportive Features

Presentation Support Tools


The P30HD has various presentation support features, such as Picture in Picture, Split screen, Masking, Highlighting, Color filtering, and Mosaic, which help presentations and lectures to be more effective and interactive.

Also, video can be recorded with audio via the built-in microphone.



Split Screen

Show a still image and a live image simultaneously.



Highlight

Draw attention to a particular section of an image.



Mask

Hide a selected part of an image from view.

Movie storage		Provided	
Digital zoom		8×	
Gamma setting		Provided (d	
	Mov	ie storage	Provided
	Digit	tal zoom	8×
	Gan	nma setting	Provided (
	Graph	ical OSD(On Screen Display®	Provided

Mosaic

Give images a mosaic-like effect.

Picture-in-Picture

Display a quarter-size still image along with a live image.

Color Filter

Blacken specific colored parts of an image.

Recording

Save Presentation on External Memory

Both still images(jpg) and audio video files(mp4) can be saved on a USB flash drive or SD Memory Card for future use. Files may also be saved to a PC or Mac using Image Mate Software(included).

Audio Input & Output

With the P30HD, audio enhancement can be added to presentations or lectures via the built-in microphone or an external microphone input (Mic In/Line In). Audio output can be routed to the external HDMI or Audio Line Out port.





SD Memory Card

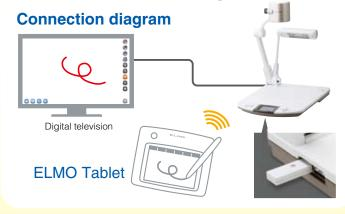
ELMO Tablet (sold separately)

Annotate on Live Images

The images captured from the P30HD can be annotated in real time, creating a solution for conveying complicated concepts and important points.

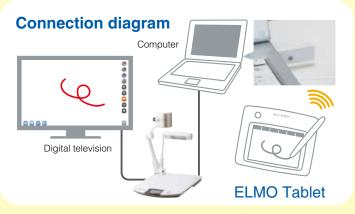


Annotate Live Images without a Computer



The CRA-1's wireless adapter can be plugged into the P30HD directly, allowing direct annotation on live images from anywhere in the room without using a computer.

Obtain added features with a Computer



With the CRA-1's supplied software - Image Mate Accent, there are more features that can be used in presentations, including various recording features, time lapse photography, interactive whiteboard features, and more.